

## **SECTION I. Introduction**

To begin, please let us know a little bit about your living situation.

Q1.	How long have you had your primary residence in Dane County?
n=4	98

Over 20 years	41.2%
1-5 years	
11-20 years	
6-10 years	12.2%
Less than 1 year	

Q2. My residence within Dane County is located in a...

n=497	
City	66.6%
Town or Township90	18.1%
Village	15.3%

Q3. My home is an area best described as:

n=495	
Urban	43.4%
Suburban	41.0%
Rural	14.5%
Village	0.4%
Other	0.2%
Miscellaneous2	0.4%

Q4. The type of housing where I live for my primary residence can best be described as:

n=498	
Single-family home	66.1%
Apartment	19.7%
Duplex or 4-flat	6.6%
Condominium	6.0%
Farm home	0.8%
Mobile home	0.6%
Retirement community1	0.2%

Kent	2/.1/0
Live with parents, relatives, or other20	4.0%

PAGE 1 CONFIDENTIAL Q6. How many people live in your household, including yourself? **n=498** 

Two   216     Four   83     One   81     Three   81     Five   26     Six or more   11	16.7% 16.3% 16.3% 5.2%
Six or more11	2.2%

Q7. How many children 17 years old or younger live in your household? **n=498** 

No children	64.9%
Two	15.9%
One	13.7%
Three or more	5.6%

Q8. How familiar are you with the Dane County Comprehensive Plan? n=497Not at all familiar 287 57.7%

Not at all familiar	57.7%
Not very familiar115	23.1%
Somewhat familiar73	14.7%
Don't know17	3.4%
Very familiar	0.8%
Highly familiar and politically active1	0.2%

## SECTION II. Housing

Housing is an important part of how a community grows and develops. One of Dane County's primary goals is to promote the development and availability of housing for all residents of the county.

Q9. Looking to the future and comparing to the present, how much attention should Dane County Government give to each of the following housing goals listed in a–e?

a.) Ensuring a supply of enough housing choices throughout the county that meet the needs of people from all income levels, all age groups, with different family sizes, and families who have special needs.
n=496

Considerably more attention		
Somewhat more attention	165	33.3%
Neither more nor less attention	84	16.9%
Somewhat less attention	35	7.1%
Considerably less attention	24	4.8%
Don't know	21	4.2%
I don't care	6	1.2%

b.) Promoting good use of land for housing. n=406

n=496	
Considerably more attention	42.3%
Somewhat more attention140	28.2%
Neither more nor less attention	17.1%
Somewhat less attention25	5.0%
Considerably less attention	2.6%
Don't know	3.6%
I don't care	1.0%

c.) Promoting housing that maintains and improves the quality of life for all of Dane County. n=495

Considerably more attention	39.8%
Somewhat more attention	35.8%
Neither more nor less attention70	14.1%
Somewhat less attention	4.4%
Considerably less attention	1.8%
Don't know13	2.6%
I don't care7	1.4%

d.) Ensuring that there is housing close to public transportation routes. n=497

Considerably more attention155	31.2%
Somewhat more attention174	35.0%
Neither more nor less attention104	20.9%
Somewhat less attention14	2.8%
Considerably less attention	4.8%
Don't know13	2.6%
I don't care13	2.6%


e.) Ensuring that there is housing close to shopping and commercial centers.

e	U	11	0
n=497			
Considerably more at	tention	99	19.9%
Somewhat more atten	tion	157	31.6%
Neither more nor less	attention	146	29.4%
Somewhat less attenti	ion	31	6.2%
Considerably less atte	ention	32	6.4%
Don't know		15	3.0%
I don't care		17	3.4%

Q10. What is the most important role that Dane County Government should play in making sure there is enough housing to meet the needs of people from all income levels, all age groups, different family sizes, and families who have special needs? (Please mark only one)

#### n=496

Help build cooperative relationships between developers and government 179	36.1%
Improve regulations and zoning ordinances	13.5%
Educate the public on housing issues	11.9%
Buy existing buildings for public-owned housing	11.5%
Lower taxes for owners, potential buyers	9.9%
Offer incentives -like tax breaks- to new housing developers	7.3%
Build new public-owned housing 12	2.4%
None of the above	2.2%
Leave it to more local government	0.8%
Let market forces decide	0.8%
Don't encourage low income housing	0.6%
Other	0.2%
Miscellaneous	2.8%



#### SECTION III. Economic Development

Economic development is concerned with all aspects of keeping, attracting, and growing businesses of all types and sizes in Dane County.

Q11. Looking to the future and comparing it to the present, how much attention should Dane County Government give to each of the following economic development goals listed in a-d?

a.) Promoting a strong economy that enhances quality of life. - 400

n=499		
Considerably more attention	)4 40.9%	
Somewhat more attention	95 39.1%	
Neither more nor less attention	75 15.0%	
Somewhat less attention	.6 1.2%	
Considerably less attention	.6 1.2%	
Don't know1	0 2.0%	
I don't care	.3 0.6%	
Considerably less attention Don't know1	.6 1.2% 10 2.0%	/0 /0

b.) Creating quality employment and business ownership opportunities. n=499

46.1%
34.3%
15.0%
1.0%
1.0%
2.0%
0.6%

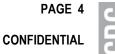
c.) Attracting new businesses to Dane County.

n=499
-------

45.1%
33.5%
15.0%
3.2%
1.2%
1.6%
0.4%

d.) Keeping established businesses and industries in Dane County. n=499

Considerably more attention	51.5%
Somewhat more attention	36.7%
Neither more nor less attention44	8.8%
Somewhat less attention	1.2%
Considerably less attention1	0.2%
Don't know7	1.4%
I don't care1	0.2%



Q12. For the following questions, use a scale from 1 to 10 (where 1 means extremely unimportant and 10 means extremely important) to rate how important the stated issue is to you personally. How important is it to you that:

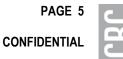
		Ext	tremely	Unimpo	rtant				Extre	DK		
		1	2	3	4	5	6	7	8	9	10	
a.	new growth in Dane	e County be	e control	led and li	imited to	certain a	reas?					
		16	15	24	20	57	44	68	73	58	111	11
	n=486, Mean=7.08	(3.2%)	(3.0%)	(4.8%)	(4.0%)	(11.5%)	(8.9%) (	(13.7%) (1	14.7%)	(11.7%)	(22.3%)	(2.2%)
bthe downtowns of smaller cities and villages be maintained or promoted as local economic centers												
		14	3	13	8	46	28	89	93	73	116	15
	n=483, Mean=7.60	(2.8%)	(0.6%)	(2.6%)	(1.6%)	(9.2%)	(5.6%) (	(17.9%) (	18.7%)	(14.7%)	(23.3%)	(3.0%)

Q13. Should commercial and industrial growth be concentrated in the Madison area or promoted in all of the cities and villages of Dane County? n=108

n=498	
Promoted in all cities and villages	80.1%
Concentrated in the Madison area55	11.0%
Maintain current industrial sites	6.0%
Other	1.8%
Let more local government decide4	0.8%
Miscellaneous	0.2%

Q14. What is the most important role that Dane County Government should play in attracting, keeping, and growing business in the county? (Please mark only one)

n 190	
Help build cooperative relationships between businesses and government 242	48.8%
Offer incentives -like tax breaks- to businesses and industries	14.1%
Improve business regulation	10.5%
Educate the public on economic and business issues	9.3%
Decrease involvement - reduce regulations	8.3%
Invest public money in local businesses and industries	5.4%
Don't know	1.2%
None of the above	1.0%
Miscellaneous	1.4%



#### **SECTION IV. Transportation**

Planning for transportation involves a combination of many different modes of transportation, including highways, mass transit, transportation systems for persons with disabilities, bicycles, pedestrians, railroads, air transportation, trucking, and water transportation.

Q15. Looking to the future and comparing it to the present, how much attention should Dane County Government give to each of the following transportation goals?

a.) Providing public transportation between housing, shopping, and work.

n=496	
Considerably more attention175	35.2%
Somewhat more attention	36.6%
Neither more nor less attention	16.3%
Somewhat less attention	4.6%
Considerably less attention	3.6%
Don't know	2.4%
I don't care6	1.2%

b.) Making sure that all forms of transportation in Dane County (roads, trains, buses, air) are safe and efficient. n=497

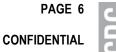
Considerably more attention1	91	38.4%
Somewhat more attention1	70	34.2%
Neither more nor less attention1	12	22.5%
Somewhat less attention	8	1.6%
Considerably less attention	4	0.8%
Don't know	11	2.2%
I don't care	1	0.2%

c.) Providing effective transportation for persons with disabilities. 101

n=496	
Considerably more attention115	23.2%
Somewhat more attention171	34.5%
Neither more nor less attention141	28.4%
Somewhat less attention15	3.0%
Considerably less attention14	2.8%
Don't know	7.1%
I don't care5	1.0%

d.) Providing for safe and convenient bicycle and pedestrian travel. n=497

Considerably more attention	30.2%
Somewhat more attention154	31.0%
Neither more nor less attention	27.4%
Somewhat less attention	4.4%
Considerably less attention23	4.6%
Don't know	1.0%
I don't care7	1.4%



Q16. For the following questions, use a scale from 1 to 10 (where 1 means extremely unimportant and 10 means extremely important) to rate how important the stated issue is to you personally. How important is it to you that:

Uni	remery important) to rate	c now mp	or tunt in	c stated I	55uc 15 10	you per	sonany. I	now mip	ortunt 15	ii io you	mai.		
		Ex	tremely	Unimpo	rtant				Extre	emely Im	portant	DK	
		1	2	3	4	5	6	7	8	9	10		
a.	there be a regional p	ublic trans	sportation	n option l	between o	communi	ities in Da	ane Coun	ity?				
		39	27	41	36	65	50	67	65	27	69	10	
	n=486, Mean=5.98	(7.9%)	(5.4%)	(8.3%)	(7.3%)	(13.1%)	(10.1%)	(13.5%)	(13.1%)	(5.4%)	(13.9%)	(2.0%)	
b.	you are able to easily	y use publ	ic transpo	ortation,	such as tl	he Madis	on Metro	bus line	?				
		45	35	36	33	65	46	56	53	39	83	5	
	n=491, Mean=6.01	(9.1%)	(7.1%)	(7.3%)	(6.7%)	(13.1%)	(9.3%)	(11.3%)	(10.7%)	(7.9%)	(16.7%)	(1.0%)	
c.	you are able to walk	to stores a	and servi	ces in yo	ur neight	orhood?							
		41	27	36	26	59	51	68	47	44	92	3	
	n=491, Mean=6.26	(8.3%)	(5.5%)	(7.3%)	(5.3%)	(11.9%)	(10.3%)	(13.8%)	(9.5%)	(8.9%)	(18.6%)	(0.6%)	

Q17. Which of the following best describes how often you ride a city bus? n=497

n=497	
Daily	6.2%
Once or twice a week	5.8%
Once or twice a month	7.0%
Once or twice a year91	18.3%
Never	61.8%
Don't know4	0.8%

Q18. How do you typically get to work?

n=492		
Drive alone	321	65.2%
I do not travel to work	87	17.7%
Bus	30	6.1%
Carpool or van-pool	18	3.7%
Walk	17	3.5%
Bicycle	11	2.2%
Combination	5	1.0%
Don't know	3	0.6%

Q19. How much time does it take you, typically, to get to work? n=410

10 minutes or less	27.3%
11-20 minutes	37.3%
21-30 minutes	23.7%
More than 30 minutes	9.5%
Don't know9	2.2%

Q20. What is the most important role that Dane County Government should play to make all forms of transportation in Dane County better? (Please mark only one.)

n=495

Help build cooperative relationships	29.9%
Invest public money in more transportation options	24.0%
Educate the public on transportation issues	17.6%
Offer incentives to transportation providers	9.9%
Don't know	9.7%
None of the above	4.8%
Maintain roads better	1.2%
Crack down on speeders	0.4%
Other	0.2%
Build light rail1	0.2%
Miscellaneous 10	2.0%



Q21. How do you think the Dane County Government should use their resources to promote safe and efficient transportation into and
out of Dane County? Use the numbers 1 through 5 to indicate your priorities for the transportation types below. Use a 1 to indicate
your highest priority and a 5 to indicate your lowest priority.

	Highe	est Priority	-	I	Lowest Priority	DK	
	1	2	3	4	5		
a. Air transportation							
	57	116	101	94	120	1	
n=488, Mean=3.21	(11.7%)	(23.8%)	(20.7%)	(19.3%)	(24.6%)	(0.2%)	
b. Freight rail							
	13	32	94	173	176	0	
n=488, Mean=3.96	(2.7%)	(6.6%)	(19.3%)	(35.5%)	(36.1%)	(0.0%)	
c. Highways							
	231	92	85	40	41	0	
n=489, Mean=2.12	(47.2%)	(18.8%)	(17.4%)	(8.2%)	(8.4%)	(0.0%)	
d. Mass transit							
	100	151	98	101	36	1	
n=486, Mean=2.63	(20.6%)	(31.1%)	(20.2%)	(20.8%)	(7.4%)	(0.2%)	
e. Passenger rail in th	e future						
	103	101	107	65	115	0	
n=491, Mean=2.98	(21.0%)	(20.6%)	(21.8%)	(13.2%)	(23.4%)	(0.0%)	

Q22. How do you think the Dane County Government should use their resources to promote safe and efficient local transportation within Dane County? Use the numbers 1 through 5 to indicate your priorities for the transportation types below. Use a 1 to indicate your highest priority and a 5 to indicate your lowest priority.

	Highe	st Priority		L	owest Priority	DK	
	1	2	3	4	5		
a. Bike paths and lane	es within and b	etween communiti	ies				
n=492, Mean=3.28	65 (13.2%)	94 (19.1%)	107 (21.7%)	91 (18.5%)	135 (27.4%)	0 (0.0%)	
b. Bus service							
n=493, Mean=2.80	106 (21.5%)	125 (25.4%)	98 (19.9%)	91 (18.5%)	73 (14.8%)	0 (0.0%)	
c. Local roads							
n=493, Mean=2.17	244 (49.5%)	84 (17.0%)	54 (11.0%)	57 (11.6%)	54 (11.0%)	0 (0.0%)	
d. Pedestrian facilities	s, like sidewalk	s, crosswalks, and	l trails				
n=491, Mean=2.97	52 (10.6%)	133 (27.1%)	138 (28.1%)	114 (23.2%)	54 (11.0%)	1 (0.2%)	
e. Transportation serv	vices for persor	s with disabilities					
n=491, Mean=3.61	47 (9.6%)	55 (11.2%)	100 (20.4%)	128 (26.1%)	161 (32.8%)	2 (0.4%)	

### **SECTION V. Utilities and Community Facilities**

Utilities and community facilities include such things as sanitary sewer service, storm water management, water supply, solid waste disposal, on-site wastewater treatment technologies, recycling facilities, parks, telecommunication facilities, power generating plants and transmission lines, cemeteries, healthcare facilities, childcare facilities, and other public facilities such as police, fire, rescue, libraries, schools, and other governmental facilities.

- Q23. Looking to the future and comparing it to the present, how much attention should Dane County Government give to each of the following utility and community facility goals listed in a-d?
  - a.) Providing adequate and efficient public utility services (such as water, natural gas, and electricity) in a safe and environmentally responsible manner. =00

n=	5	UU	
Co	n	sid	er

Considerably more attention152	30.4%
Somewhat more attention194	38.8%
Neither more nor less attention123	24.6%
Somewhat less attention	1.6%
Considerably less attention4	0.8%
Don't know	3.6%
I don't care1	0.2%

b.) Providing adequate and efficient utilities for sewer, solid waste, and recycling in a safe and environmentally responsible manner. =500

n=500	
Considerably more attention161	32.2%
Somewhat more attention197	39.4%
Neither more nor less attention116	23.2%
Somewhat less attention10	2.0%
Considerably less attention	0.6%
Don't know11	2.2%
I don't care2	0.4%

c.) Making available high-quality and affordable community services and facilities such as healthcare and childcare. n=500

Considerably more attention	43.4%
Somewhat more attention	27.8%
Neither more nor less attention	19.0%
Somewhat less attention	4.0%
Considerably less attention	3.2%
Don't know11	2.2%
I don't care2	0.4%

d.) Making available high-quality and affordable community services such as rescue services, police, and fire protection. n=500

Considerably more attention	.128	25.6%
Somewhat more attention	.180	36.0%
Neither more nor less attention	.159	31.8%
Somewhat less attention	14	2.8%
Considerably less attention	5	1.0%
Don't know	13	2.6%
I don't care	1	0.2%



Q24. What is the most important role Dane County Government should play in providing sewer, solid waste, and recycling facilities? (Please mark only one)

n=500		
Strongly promote recycling	156	31.2%
Help build cooperative relationships between developers and government	86	17.2%
Educate the public on solid waste issues	79	15.8%
Offer incentives to reduce solid waste	75	15.0%
Don't know	39	7.8%
Tighten regulations	38	7.6%
Develop new landfills	11	2.2%
Loosen regulations	8	1.6%
None of the above	4	0.8%
Miscellaneous	4	0.8%

Q25. What is the most important role Dane County Government should play in providing natural gas and electrical energy? (Please mark only one.)

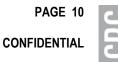
#### n=500

n=500	
Promote the development of renewable energy sources	38.8%
Promote energy conservation	16.0%
Help build cooperative relationships between developers and government	8.2%
Offer incentives to reduce energy consumption	7.6%
Educate the public on energy issues	7.2%
Don't know	6.6%
Enhance the ability to buy power from outside Dane County	6.4%
Increase the number of power plants	3.0%
Tighten regulations	2.0%
None of the above	1.8%
Loosen regulations	1.6%
Miscellaneous	0.8%

Q26. What is the most important role Dane County Government should play in providing community facilities? (Please mark only one.)

#### n=500

n=300		
Avoid duplication of services	97	19.4%
Require housing developers pay a share of the community facility costs	95	19.0%
Help build cooperative relationships between developers and government	73	14.6%
Promote sharing of facilities	72	14.4%
Don't know	57	11.4%
Locate new housing in areas where community services already exist	49	9.8%
Educate the public on community issues	37	7.4%
None of the above	10	2.0%
Tighten regulations	5	1.0%
Loosen regulations		0.6%
Miscellaneous		0.4%



Q27. How do you think the Dane County Government should distribute their resources to promote safe and efficient public utilities? Use the numbers 1 through 5 to indicate your priorities for the utility services below. Use a 1 to indicate your highest priority and a 5 to indicate your lowest priority.

	Highe	DK					
	1	2	3	4	5		
a. Natural gas and ele	ectricity						
	183	118	65	89	39	1	
n=494, Mean=2.36	(37.0%)	(23.9%)	(13.2%)	(18.0%)	(7.9%)	(0.2%)	
b. Recycling							
	158	99	98	76	60	0	
n=491, Mean=2.55	(32.2%)	(20.2%)	(20.0%)	(15.5%)	(12.2%)	(0.0%)	
c. Solid waste							
	33	91	133	150	84	0	
n=491, Mean=3.33	(6.7%)	(18.5%)	(27.1%)	(30.5%)	(17.1%)	(0.0%)	
d. Telecommunicatio	ns						
	32	30	81	70	278	1	
n=491, Mean=4.08	(6.5%)	(6.1%)	(16.5%)	(14.3%)	(56.6%)	(0.2%)	
e. Water and sewer							
	112	154	113	84	29	1	
n=492, Mean=2.52	(22.8%)	(31.3%)	(23.0%)	(17.1%)	(5.9%)	(0.2%)	

Q28. How do you think the Dane County Government should use their resources to promote high-quality and affordable community services and facilities? Use the numbers 1 through 5 to indicate your priorities for the community services below. Use a 1 to indicate your highest priority and a 5 to indicate your lowest priority.

		st Priority	1 2	J	Lowest Priority		
	1	2	3	4	5		
a. Childcare							
	86	103	40	59	207	0	
n=495, Mean=3.40	(17.4%)	(20.8%)	(8.1%)	(11.9%)	(41.8%)	(0.0%)	
b. Fire							
	39	121	144	129	59	0	
n=492, Mean=3.10	(7.9%)	(24.6%)	(29.3%)	(26.2%)	(12.0%)	(0.0%)	
c. Healthcare							
	203	86	37	114	55	0	
n=495, Mean=2.46	(41.0%)	(17.4%)	(7.5%)	(23.0%)	(11.1%)	(0.0%)	
d. Police							
	149	90	116	71	66	0	
n=492, Mean=2.62	(30.3%)	(18.3%)	(23.6%)	(14.4%)	(13.4%)	(0.0%)	
e. Rescue							
	50	89	150	106	97	0	
n=492, Mean=3.23	(10.2%)	(18.1%)	(30.5%)	(21.5%)	(19.7%)	(0.0%)	

### SECTION VI. Agricultural, Natural and Cultural Resources

The agricultural, natural, and cultural resources area focuses on goals and policies that promote effective management and conservation of Dane County's unique collection of resources. Such resources include: groundwater, forests, productive agricultural areas, environmentally sensitive areas, threatened and endangered species, stream corridors, surface water, floodplains, wetlands, wildlife habitat, metallic and nonmetallic mineral resources, parks, open spaces, historical and cultural sites/resources, community design, recreational resources, and other natural resources.

Q29. For the next question, use a scale from 1 to 10 (where 1 means extremely unimportant and 10 means extremely important) to rate how important the stated issue is to you personally. How important is it to you that downtown Madison be maintained as the region's cultural center?

Extremely Unimportant								Extre	emely Im	portant	DK
	1	2	3	4	5	6	7	8	9	10	
	35	9	15	14	41	34	56	91	71	120	4
n=486, Mean=7.25	(7.2%)	(1.9%)	(3.1%)	(2.9%)	(8.4%)	(7.0%)	(11.5%)	(18.7%)	(14.6%)	(24.7%)	(0.2%)

- Q30. Looking to the future and comparing it to the present, how much attention should Dane County Government give to each of the following agricultural, natural, and cultural resource management goals a–d?
  - a.) Managing agricultural resources. n=498

n 470	
Considerably more attention	25.1%
Somewhat more attention	37.3%
Neither more nor less attention116	23.3%
Somewhat less attention	3.8%
Considerably less attention	2.2%
Don't know	7.2%
I don't care5	1.0%

b.) Managing water resources such as lakes, ponds, streams, wetlands, or groundwater. **n=498** 

Considerably more attention	268	53.9%
Somewhat more attention	157	31.6%
Neither more nor less attention	46	9.3%
Somewhat less attention	5	1.0%
Considerably less attention	8	1.6%
Don't know	12	2.4%
I don't care	1	0.2%

c.) Managing mineral resources, such as sand, gravel, limestone, or other rock deposits. n=497

Considerably more attention	12.3%
Somewhat more attention	26.2%
Neither more nor less attention	37.2%
Somewhat less attention	4.8%
Considerably less attention15	3.0%
Don't know67	13.5%
I don't care15	3.0%

PAGE 12 CONFIDENTIAL



d.) Managing wildlife resources, such as hunting, fishing, wildlife observation, and endangered plant and animal species. n=497

Considerably more attention	25.8%
Somewhat more attention	34.6%
Neither more nor less attention146	29.4%
Somewhat less attention	3.8%
Considerably less attention13	2.6%
Don't know15	3.0%
I don't care4	0.8%

e.) Managing historical and archaeological resources. 407

n=49/	
Considerably more attention	16.5%
Somewhat more attention155	31.2%
Neither more nor less attention	35.8%
Somewhat less attention	6.0%
Considerably less attention	3.6%
Don't know	5.2%
I don't care	1.6%

Q31. What is the most important role Dane County Government should play in promoting effective management and conservation of agricultural resources? (Please mark only one.)

#### n=497

Steer new housing development away from farm areas and toward urban areas102	20.5%
Tighten zoning regulations to limit non-farm development in farm areas	17.5%
Provide incentives to farmers to stay in farming	12.5%
Build relationships with private businesses, farming groups, etc	10.3%
Don't know	8.0%
No role-let local governments decide	7.2%
Coordinate conservation efforts	5.4%
No role-let the market decide	4.4%
Buy farmland or development rights from willing sellers in farm areas	4.0%
Better marketing of Dane County agricultural products	3.6%
Provide better technical assistance to farmers	3.0%
Invest public money in co-ops, processing facilities, or distribution network	2.2%
None of the above	0.8%
Miscellaneous	0.4%

Q32. What is the most important role Dane County Government should play in promoting effective management and conservation of water resources such as lakes, ponds, streams, wetlands, or groundwater? (Please mark only one.) n=497

Coordinate and review local government plans9018.1%Provide incentives to landowners or businesses to adopt best practices8717.5%Invest public money in environmental restoration or clean-up projects5611.3%Use public money to buy lands or development rights to protect resources408.0%Don't know306.0%Improve zoning and other regulations285.6%No role-let local governments decide224.4%Provide education about water resource issues193.8%No role-let the market decide71.4%None of the above30.6%Miscellaneous51.0%	Steer new development away from areas that would impact county waters		22.1%
Invest public money in environmental restoration or clean-up projects5611.3%Use public money to buy lands or development rights to protect resources408.0%Don't know306.0%Improve zoning and other regulations285.6%No role-let local governments decide224.4%Provide education about water resource issues193.8%No role-let the market decide71.4%None of the above30.6%	1 5 1 5		
Use public money to buy lands or development rights to protect resources408.0%Don't know306.0%Improve zoning and other regulations285.6%No role-let local governments decide224.4%Provide education about water resource issues193.8%No role-let the market decide71.4%None of the above30.6%	Provide incentives to landowners or businesses to adopt best practices		17.5%
Don't know306.0%Improve zoning and other regulations285.6%No role-let local governments decide224.4%Provide education about water resource issues193.8%No role-let the market decide71.4%None of the above30.6%	Invest public money in environmental restoration or clean-up projects	56	11.3%
Improve zoning and other regulations285.6%No role-let local governments decide224.4%Provide education about water resource issues193.8%No role-let the market decide71.4%None of the above30.6%	Use public money to buy lands or development rights to protect resources	40	8.0%
No role-let local governments decide224.4%Provide education about water resource issues193.8%No role-let the market decide71.4%None of the above30.6%	Don't know	30	6.0%
Provide education about water resource issues193.8%No role-let the market decide71.4%None of the above30.6%	Improve zoning and other regulations		5.6%
No role-let the market decide71.4%None of the above30.6%	No role-let local governments decide	22	4.4%
None of the above	Provide education about water resource issues	19	3.8%
	No role-let the market decide	7	1.4%
Miscellaneous	None of the above	3	0.6%
	Miscellaneous	5	1.0%



Q33. What is the most important role Dane County Government should play in promoting effective use and conservation of mineral resources, such as sand, gravel, limestone, or rock deposits? (Please mark only one.)

n=496	
Don't know102	20.6%
Coordinate county permitting of extraction operations with local government100	20.2%
Provide incentives to mineral extractors to be more conservation conscious	14.5%
Steer new development away from areas containing significant mineral deposits60	12.1%
No role-let local governments decide	10.3%
Improve zoning and regulations	8.5%
Use public money to clean up and reclaim abandoned gravel pits	4.8%
Provide better educational information about county mineral deposits	4.8%
No role-let the market decide	2.2%
None of the above	1.8%
Miscellaneous1	0.2%

Q34. How do you think the Dane County Government should use their resources to promote and conserve the natural, cultural, and agricultural resources of Dane County? Use the numbers 1 through 6 to indicate your priorities for the types of resources below. Use a 1 to indicate your highest priority and a 6 to indicate your lowest priority.

	Highest Priority			Lowest Priority		5 1 5		DK
	1	2	3	4	5			
a. Agricultural								
n=488, Mean=3.22	68 (13.9%)	89 (18.2%)	131 (26.8%)	103 (21.1%)	63 (12.9%)	34 (7.0%)		
b. Land								
n=488, Mean=2.54	118 (24.2%)	143 (29.3%)	116 (23.8%)	73 (15.0%)	31 (6.4%)	7 (1.4%)		
c. Historic and archeo	ological							
n=486, Mean=4.64	28 (5.8%)	26 (5.3%)	43 (8.8%)	75 (15.4%)	137 (28.2%)	177 (36.4%)		
d. Mineral								
n=487, Mean=5.01	8 (1.6%)	11 (2.3%)	34 (7.0%)	72 (14.8%)	154 (31.6%)	208 (42.7%)		
e. Water								
n=486, Mean=1.89	247 (50.8%)	122 (25.1%)	69 (14.2%)	25 (5.1%)	16 (3.3%)	1 (0.2%)		
f. Wildlife								
n=489, Mean=3.45	46 (9.4%)	96 (19.6%)	101 (20.7%)	128 (26.2%)	75 (15.3%)	43 (8.8%)		



#### SECTION VII. Land Use

In the future, the population of Dane County is expected to increase. If this happens, it will mean that more and more land in Dane County will be needed for residential housing and developed for roads, schools, and businesses.

- Q35. Looking to the future and comparing it to the present, how much attention should Dane County Government give to each of the following land use issues?
  - a.) Planning for future growth. n=497

11-497	
Considerably more attention275	55.3%
Somewhat more attention	28.0%
Neither more nor less attention	10.3%
Somewhat less attention	1.6%
Considerably less attention	1.6%
Don't know15	3.0%
I don't care1	0.2%

b.) Managing conflicting land interests across the county. n=497

Considerably more attention	38.0%
Somewhat more attention	36.6%
Neither more nor less attention70	14.1%
Somewhat less attention14	2.8%
Considerably less attention	1.6%
Don't know	6.2%
I don't care	0.6%

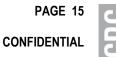
c.) Maintaining Dane County's rural character.

n=497

Considerably more attention	36.2%
Somewhat more attention	26.6%
Neither more nor less attention102	20.5%
Somewhat less attention	7.4%
Considerably less attention	3.8%
Don't know17	3.4%
I don't care10	2.0%

 d.) Providing parks and outdoor recreation areas. n=497

11-427	
Considerably more attention143	28.8%
Somewhat more attention167	33.6%
Neither more nor less attention146	29.4%
Somewhat less attention17	3.4%
Considerably less attention11	2.2%
Don't know11	2.2%
I don't care2	0.4%



Q36. For this question, use a scale from 1 to 10 (where 1 means extremely unimportant and 10 means extremely important) to rate how important this issue is to you personally.

				rtant		<b>Extremely Important</b>				DK	
	1	2	3	4	5	6	7	8	9	10	
How important is it to you that Existing Dane County Communities be kept from growing into one another?											
	40	35	42	32	55	46	43	67	45	78	4
<b>n=483, Mean=6.08</b> (8.3	<b>3%)</b> (7	7.2%)	(8.7%)	(6.6%)	(11.4%)	(9.5%)	(8.9%) (	(13.9%)	(9.3%) (	(16.1%)	(0.2%)

Q37. What is the most important role Dane County Government should play in managing land use? (Please mark only one) **n=496** 

Coordinate city, town, village, and county units of government	155	31.3%
Tighten zoning codes and regulations	113	22.8%
Limit Urban Sprawl	54	10.9%
Regulate through existing codes	53	10.7%
No role-let the market decide	35	7.1%
Prohibit new development	27	5.4%
Purchase land development rights	13	2.6%
Provide incentives to land owners to permit development on rural land	12	2.4%
Use public money to purchase land outright	11	2.2%
Loosen zoning codes and regulations	9	1.8%
None of the above	7	1.4%
Miscellaneous	7	1.4%

Q38. Who should take the lead role in land use decisions? n=406

n=496	
A combination of county and local municipality	56.7%
Local municipality	17.3%
Dane County government	13.3%
Don't know	6.7%
The free market	4.8%
None of the above	0.4%
Miscellaneous	0.8%

# PAGE 16 CONFIDENTIAL



Q39. In your opinion, what is the most important thing Dane County should do in managing land use? (Please be as specific as possible with your response written below.)

n=500	
Preserve and protect natural areas, environment, keep green spaces	95 19
Stop urban sprawl, keep small communities independent	
No suggestions	
Don't know	
Protect farmland	40 8
ncrease regulations or enforce them.	<b>3</b> 3 <del>6</del>
Plan for, consider the future, big picture	
Restore existing developments instead of building new ones	30 6
Ask, listen to the residents, local community involvement	
mprove transportation and commuting issues and safety	27 5
Less commercial development	9 3
Develop miscellaneous incentives	15 3
Decrease regulations	4 2
Concentrate on solving disputes [municipalities and special interest groups]	4 2
ncrease affordable housing	4 2
Develop and maintain parks	3 2
Maintain a balance of land uses	1 2
Lower taxes	.6 1
Let the market decide	.4 0
More commercial development	
Do not let the market decide	
Miscellaneous	17 3

#### **SECTION VII. Intergovernmental Cooperation**

Part of the comprehensive plan calls for Dane County to be involved in joint planning and decision-making efforts with other government entities in the county, like cities, towns, and villages. One aspect of the plan calls for "avoiding duplication of services" or "consolidation and sharing of services." The idea is that costs can be reduced with minimal loss of service to county residents.

Q40a. For this question, use a scale from 1 to 10 (where 1 means extremely unimportant and 10 means extremely important) to rate how important this issue is to you personally. How important is it that Dane County avoids duplication of services by consolidating and sharing services (such as consolidating Dane County and City of Madison's Health Departments into one organization)?

	Extremely Unimportant								emely Im	DK	
	1	2	3	4	5	6	7	8	9	10	
	3	8	8	11	35	49	63	92	69	122	13
n=460, Mean=7.77	(0.7%)	(1.7%)	(1.7%)	(2.4%)	(7.6%)	(10.7%)	(13.7%)	(20.0%)	(15.0%)	(26.5%)	(2.8%)

Q40b. For this question, use a scale from 1 to 10 (where 1 means poor and 10 means excellent) to rate how well Dane County is doing. How well is Dane County doing in avoiding duplication of services by consolidating and sharing resources?

	Poor							Ε	xcellent	DK		
	1	2	3	4	5	6	7	8	9	10		
	15	8	26	25	70	69	47	23	2	2	69	
n=287, Mean=5.31	(5.2%)	(2.8%)	(9.1%)	(8.7%)	(24.4%)	(24.0%)	(16.4%)	(8.0%)	(0.7%)	(0.7%)	(24.0)	

Q41. What is the most important Dane County Government should play in mediation and helping to resolve intergovernmental conflict? (Please mark only one.)

1 195	
Help create a consensus-based process to resolve the conflict	32.3%
Help create a committee of local officials to resolve the conflict	20.0%
Mediate the intergovernmental conflict	19.6%
Unigov	13.1%
No role-let the individual communities handle the conflict	12.7%
None of the above	1.0%
Other	0.2%
Miscellaneous	1.0%

#### **SECTION IX.** Public Participation

For this next section, please let us know your thoughts about the Dane County Government comprehensive plan. For more information about the comprehensive planning process, please visit the Web site at http://www.daneplan.org/.

Q42. For the following statements, use a scale from 1 to 10 (where 1 means strongly disagree and 10 means strongly agree) to indicate how strongly you agree or disagree with each statement.

indicate no tribulong		rongly di	0						Strong	ly agree	DK	
	1	2	3	4	5	6	7	8	9	10		
a. I want to be involve	ed in the pr	ocess in	the future	e.								
	40	27	33	30	79	58	65	65	15	38	46	
n=450, Mean=5.66	(8.9%)	(6.0%)	(7.3%)	(6.7%)	(17.6%)	(12.9%)	(14.4%)	(14.4%)	(3.3%)	(8.4%)	(10.2%)	
b. I am comfortable us	sing a com	puter and	l accessin	ıg inform	ation on	the interr	net.					
	22	9	14	9	26	25	27	54	61	238	12	
n=485, Mean=8.14	(4.5%)	(1.9%)	(2.9%)	(1.9%)	(5.4%)	(5.2%)	(5.6%)	(11.1%)	(12.6%)	(49.1%)	(2.5%)	
c. The Dane County c	c. The Dane County comprehensive plan Web site is the best place for posting county planning information.											
	27	8	21	26	55	48	63	55	36	45	112	
n=384, Mean=6.32	(7.0%)	(2.1%)	(5.5%)	(6.8%)	(14.3%)	(12.5%)	(16.4%)	(14.3%)	(9.4%)	(11.7%)	(29.2%)	
d. I have access to obj	ective info	rmation a	about the	compreh	ensive p	lan.						
	44	17	35	21	61	45	40	32	22	36	143	
n=353, Mean=5.48	(12.5%)	(4.8%)	(9.9%)	(5.9%)	(17.3%)	(12.7%)	(11.3%)	(9.1%)	(6.2%)	(10.2%)	(40.5%)	
e. I have had sufficien	it opportun	ity to pro	vide feed	lback dui	ing the p	lanning p	process					
	50	22	45	30	72	44	37	28	13	22	130	
n=363, Mean=4.94	(13.8%)	(6.1%)	(12.4%)	(8.3%)	(19.8%)	(12.1%)	(10.2%)	(7.7%)	(3.6%)	(6.1%)	(35.8%)	

Q43. What could Dane County do that would get you, and the public in general, more involved with the comprehensive planning process? (Please be as specific as possible with your response written below.)n=499

11-477	
Increase awareness through media [newspapers, websites, fliers]179	35.9%
No suggestion	26.3%
Provide educational information through literature and public meetings78	15.6%
Don't know	8.8%
Direct mail or email	7.0%
Focus on working within local communities	5.6%
Online surveys	2.8%
Assure that we will be listened to and our opinions considered11	2.2%
Provide information to people without computer access	1.6%
Miscellaneous incentives	0.8%
Target young people and students	0.4%
Host a special event	0.4%
Miscellaneous	7.2%



CONFIDENTIAL

PAGE 18

Q44.	How did you learn about the Dane County comprehensive planning process?	
	n=496	
	Did not know about comprehensive planning process before this survey309	62.3%
	Newspaper announcement	13.7%
	Word of mouth	9.9%
	Phone call or survey	6.9%
	TV announcement	3.2%
	Radio announcement	1.6%
	Dane County Web site	1.0%
	Miscellaneous	0.6%
	Email or internet	0.6%
	Don't Know1	0.2%

## **SECTION X.** Demographics

Please answer the following questions about yourself. All personal and individual information will remain confidential.

Q45. Do you own	a computer and har	ve Internet access?
-----------------	--------------------	---------------------

n=499	
Yes	89.6%
No51	10.2%
Don't know1	0.2%

Q46. Please indicate your gender:

n=498	
Female	59.4%
Male	40.6%

Q47. Are you currently employed by the State of Wisconsin, by Dane County, or by any city or municipality within Dane County? n=498 No. 410 82.3%

No	410	82.3%
Yes		17.7%

Q48.	What is the highest grade or year of school you of	completed?
	n=498	
	Bachelor's degree	36.5%

=		
Graduate degree	112	22.5%
Some college	.82	16.5%
High school graduate or GED	.49	9.8%
Some technical or vocational training	39	7.8%
Associate's degree		5.6%
Less than high school	5	1.0%
Other	1	0.2%

Q49. Which category does your age fall into?

n=498	
25-34	26.1%
45-54	18.3%
35-44	17.5%
55-64	15.3%
18-24	10.0%
65-74	8.2%
75 or older	4.2%
Under 18 years2	0.4%



Q50. Which of the following categories best reflects your total 2004 household income before taxes? n=489

11-467		
Under \$12,000	28	5.7%
\$12,000 to \$15,999	7	1.4%
\$16,000 to \$24,999	27	5.5%
\$25,000 to \$33,999	41	8.4%
\$34,000 to \$44,999	45	9.2%
\$45,000 to \$54,999	35	7.2%
\$55,000 to \$64,999	32	6.5%
\$65,000 to \$74,999	57	11.7%
\$75,000 to \$84,999	49	10.0%
\$85,000 to \$94,999		5.9%
\$95,000 or more		23.1%
Don't know		5.3%

Q51. How would you describe your racial/ethnic background? n=499

White	445	89.2%
Refused	14	2.8%
Asian, Pacific Islander	13	2.6%
Mixed-ethnic heritage	8	1.6%
African American, Black		1.2%
Hispanic	6	1.2%
Arab, East Indian		0.6%
Eastern European, Russian	2	0.4%
Native American	1	0.2%
Other	1	0.2%

